HYPER ISLAND

Core Values Brand Experience Identity System Brand Application

Brand Book



6-7 8–9 10–11	1 Core Values Our Vision Manifesto
12–13 14–15 16–19 20–21 22–25	2 Brand Experience Personality Brand Characteristics General Writing Guidelines Design Idea
26-27 28-31 32-37 38-43 44-45 46-49 50-53 54-59 60-63 64-73	3 Identity System Hyper Island Logotype HI Symbol HI Logotype & Symbol Lockup Incorrect Logo Usage Typography Colors Photographic Style Grid Grid Examples
74–75 76–87 88–101	4 Brand Application Print Applications Digital Applications

HI Brand Book

Part 1



Hyper Island
Core Values

Our Vision

World leading life-long learning

Learn for Life

Our Philosophy

Hyper Island believes that challenging people to solve real-world problems creates new, innovative ways of thinking. We are fueled by the philosophy of experiential learning: to approach problems in multiple ways, to reflect deeply, and to draw conclusions with an open, collaborative spirit.

At Hyper Island, we support you to:

Trust your ability to develop and grow as organizations and individuals

Trust your ability to seize responsibility for your own learning

What we do

Design and facilitate individual and collective life-long learning and growth in a world where transformative technological development drives change.

Lead the Change

How we do it

We create a constructive social arena. We believe in experiential Learning. Group dynamics. Reflection as a tool for change. Dialogue and feedback.

HI Brand Book Manifesto

MANIFESTO

What is a manifesto? A gospel, a declaration, a friendly reminder, a battle cry? Or something in between? Below are six key guiding principals that unite, define, and guide the Hyper Island experience.

LEARN FOR LIFE

REAL WORLD READY

Three little words, one big idea. At Hyper Island learning isn't contained in a classroom. Learning is a way of life: being constantly engaged, passionate, trusting, and curious about the changing world. This is called learning by doing.

The digital world changes at the click of a mouse. Be ready for it. Hyper Island primes people to anticipate future needs, driven by new insight into industry trends and transformative technology.

SEIZE YOUR POTENTIAL

LEAD
THE
CHANGE


Hyper Island empowers passionate participation by challenging people to set ambitious goals and giving them authority over their own learning, and power over their own potential. Curiosity is the seed of all innovation. Tomorrow's leaders will be those who embrace change, adapt swiftly to new paradigms, and lead by action, not rhetoric.

TEAM |S EVERYTHING

CHANGE THE WORLD

Collaboration, inclusion, and transparency are crucial to growth. Through constant feedback and deep reflection, individuals can gain deeper self-awareness, enabling them to be more effective team members and leaders.

We haven't met a status quo we didn't challenge. We want to be active participants in the great tides of technological innovation. We will change the world by igniting a passion for learning. HI Brand Book Part 2



Hyper Island Brand Experience

PERSONALITY

By asking our whole network and by turning to our coworkers to dig deep, we have established the essence of our personality, namely as: innovative, inspiring, human and confident. Our personality guides how we talk and write for Hyper island. And it's just as much about style of our writing as the content.

Tone of Voice

Our tone of voice is our brand put in words, a help in communicating our brand in a consistent manner - what we say and how we say it. Our tone of voice will help us to use words and writing that is in line with Hyper island values and beliefs. The core of Hyper island is the core of our tone of voice. This is where we begin to build.

INNOVATIVE

INSPIRING

HUMAN

CONFIDENT

Innovative

Being innovative means that our ways of communication sometimes differ from others. It means that we'll go the extra mile to think about what will get our message through, what hasn't been done before? It doesn't mean that we're taking liberties with grammar, use masses of exclamation marks or smileys.

As in: creative, original, groundbreaking, state-of-the-art Not: taking liberties with grammar, loving smileys and exclamation marks, using jargon

Human

In the industries we work in, it's easy to get lost in technical detail and that is not who we are. So we add a human touch, focusing on personal growth and the people who make Hyper Island what we are. Equally important is that we don't come across as elitist or cold, so we're friendly and warm. We communicate as if we would to someone we know and care about.

As in: warm, friendly, inclusive, approachable Not: error-prone, weak, frail

Inspiring

Focusing on our strengths in a positive way. To focus on what we are, what we know and what we can do for other people. We want to SHOW what we do, paint pictures to get your message across (our products, our methods, and the entire Hyper Island journey), show how we can make a difference, in the world or in someone's life.

As in: encouraging, uplifting, heartening, motivating, stimulating Not: happy-go-lucky, non-grounded, fluffy

Confident

We know that what you're working with is stateof-the-art and we take pride in this. We enjoy telling others about our work and have faith in the fact that they will want what you can offer. We don't need to brag, we just tell it like it is. We're not afraid to show our joy when we succeed.

As in: accomplished, assertive, at ease, positive Not: arrogant, self-important, cocky

innovative / inspiring / confident / assertive / human / personal / showcasing the individuals that make up the brand / warm / friendly / approachable / creative / original / state-of-theart / latest / cutting edge dynamic / natural flow / fluent / connected / trans-

parent and authentic /
simplicity / ever-changing
/ always in beta / evolving
/ flexible / inviting / open
for interaction / collaboration /motivating / encouraging / stimulating

HI Brand Book

General Writing Guidelines

WRITING GUIDELINES

Here are a few tips that can make writing a little easier. Follow them religiously when you're feeling shaky, or cast them a glance now and then to remind yourself of how Hyper Island is supposed to sound. Good luck!

We and you and You

When writing about Hyper Island use the term we, as in We believe in collaboration. It tells people something about our culture and instantly creates that feeling of wanting to belong. If you're talking directly to a person or a group of people, use the term you, as in We think you'd like it here. Never use a capital Y in You (no use to make people feel like you're trying to sell them insurance).

Passive is for others

Avoid writing in the passive form, as in You will be contacted shortly, and go for the less formal We'll get back to you as soon as we can instead. The passive instantly turns the tone from friendly stranger to stiff upper lip. Avoid, please.

The color of this catalog

Hyper Island is Swedish by birth, but our mother tongue is English. We are international in many ways and our pronounciation varies, and when it comes to spelling we're tweaking it for local markets, but will be decidedly American in our general communication. Meaning color and not colour, catalog and not catalogue, soccer and not football, pants and not trousers...

What to say

Hyper Island designs learning experiences. When describing what we are, it might be helpful to use words like school, education or business for people to understand. We are all of those things, but we are also so much more. When using the word school, please try to emphasize that we are an "unusual school" or a "different kind of school" to distinguish us from every other old school. If you are feeling uncertain about what phrase to use when explaining our values and beliefs, take a look in the manifesto and copy paste all you like.


HI Brand Book


Design Idea

DESIGNIDEA


Our visual identity idea is inspired by a clear and simple item — The <u>post-it note</u>. This is an element that is used throughout the world of Hyper island. In workshops, brainstorms and when we give and receive feedback. Post-its are often visible in our premises, and remain a part of our surroundings.

By creating a consistent and clear visual language that plays with this element, our identity extends out into our physical environment and corresponds with our other communication.





The square format helps build a pattern, and it is a recurring visual element that together with our colors and typography creates a consistent visual expression.





Business Cards



Website


1. Less is more

We keep a <u>minimalistic approach</u> and leave room for the creative minds and work in our network to express ourselves through our brand. Structured, clear and organized.

2. Bold and expressive

We have strong beliefs and a clear vision which we want to express by being <u>colorful</u>, <u>bold</u> and <u>playful</u>. By basing our work on a simple and structured layout we will be perceived as professional and organized. This allows us to work with another visual pace as well, where we can express our energy and personality.

HI Brand Book Part 3



Hyper Island
Identity System

Master art files are provided for both print and digital use in the Brand Library.

Print assets include vector files, and digital assets include a set created specifically for screen usage — displaying perfectly on the pixel grid and maintain their proper shape and crispness.

HYPER ISLAND




1. Logotype — The Hyper Island logo is our unique signature. Our signet. Our logotype sets us apart from others and clarifies who the sender is. Our logotype is developed to ensure it will work, independent of the specific context and environment.


The Hyper Island logotype is used on all brand items, either in a primary position for corporate usage or together with the HI symbol in a secondary position for a messaging and social usage.

Colors

To allow flexibility, the logotype is available in two basic versions: positive and negative. Based on the prerequisites, the most suitable logotype should be used. HI Brand Book Logotype







Protection

To ensure legibility and to prevent any obstruction of the Hyper Island logo, always maintain a minimum space around it.

Placement

The logotype should be placed in either top left or bottom right corner.

HI Brand Book Symbol





2. Symbol — With the Hyper Island symbol, we use the concept of conversation and our initials "HI" to bring together different aspects of our brand. The iconic mark is inherently social and is used to further strengthen our personal approach to our audiences as well as referencing the changing landscape where it is sometimes difficult to find place for the full logotype.

Most importantly, because we always try to feature people in photos, the "HI" symbol connected to a message enables us to give them a voice.

The HI symbol is always used together with the Hyper Island logotype (in a secondary position).









Colors

To allow flexibility, the symbol is not only available as a positive and negative version, but also in all 4 primary Hyper Island colors. Based on the prerequisites, the most suitable color should be used.

HI Brand Book Symbol



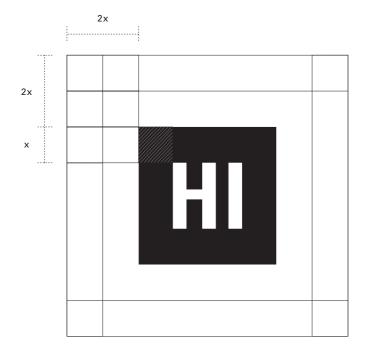





Color Examples

The colored HI symbol versions can be used together with black and white photography or colored photography, to bring some extra life and energy.

For more examples, see pages 54-59.











Placement

The HI symbol should be placed in the top left corner and it should be used always in combination with the Hyper Island logotype which is placed in the diagonal opposite bottom right corner.

If the background image does not allow this placement rule, the HI symbol can also be placed in the top right corner.

Protection

To ensure legibility and to prevent any obstruction of the HI symbol, always maintain a minimum space around it.

HI Brand Book Symbol









Other Placement Options

Within multiple page documents, such as brochures, the HI symbol can be used like a stamp on top of an image, to bring some more branding and personality to a specific area.

Other Placement Options

Within multiple page documents, such as brochures, where the Hyper Island logotype is present, the HI symbol can be used also as standalone logo to introduce a specific section.

HI Brand Book Lockup





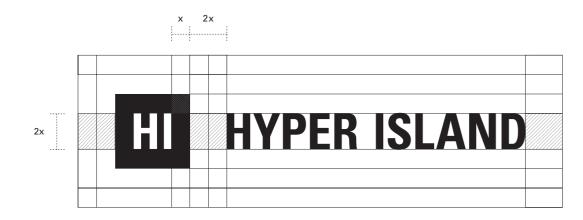
3. Lockup — The Hyper Island word mark & logotype lockup is a fixed relationship that should not change.

This lockup can be used with the exception of special marketing campaigns and cases where Hyper Island needs to introduce itself without having the possibility to make use of its brand characteristics using type, color and images.

Colors

The lockup logo is available in two basic versions: positive and negative. Based on the prerequisites, the most suitable logotype should be used.

HI Brand Book Lockup







MIAMI AD SCHOOL

Protection

To ensure legibility and to prevent any obstruction of the Hyper Island lockup, always maintain a minimum space around it.

DO NOT distort all or part of the logotype.







DO NOT change the color of all or part of the logotype.







DO NOT use a gradient on the logotype. Colors need to be solid







DO NOT apply effects on the logotype.







DO NOT change the proportion of all or part of the logotype.







HI Brand Book Typography Primary Typeface

Univers 55 Univers 65

Univers 55 Roman ABCDEFGHIJKLMNOPQRSTUVWXYZÅÄÖ abcdefghijklmnopqrstuvw 0123456789

Univers 65
ABCDEFGHIJKLMNOPQRSTUVWXYZÅÄÖ
abcdefghijklmnopqrstuvw
0123456789

Rules

Hyper Island's primary font face is Univers, which is used for both headings and body text.

<u>Univers 55 Roman</u> is the headline, title and body copy font. <u>Univers 65 Bold</u> can be used in small point sizes to emphasize a title of a body column.

<u>Arial Regular and Bold</u> is the alternative font for digital usage (Website, Emails, Office documents,...)

To hightlight a paragraph of text colorization is allowed. However black type should predominate the page.

To hightlight single words in body copy for print, underline them. Use this feature very sparingly to put focus on a word in a paragraph.

For examples, please visit part 4 of this document.

Typography is one of the most important elements in our identity, and a powerful tool that helps us achieve a consistent expression in our communication. In order to create a uniform identity, we need to carefully adhere to our guidelines on how to use typography.

HI Brand Book Typography Secondary Typeface

AW CONQUEROR INLINE

AW CONQUEROR INLINE ABCDEFGHIJKLMNOPQRSTUVWXYZÅÄÖ 0123456789

AW CONQUEROR CARVED ABCDEFGHIJKLMNOPQRSTUVWXYZÂÄÖ 0123456789

AW CONQUEROR SLAB ABCDEFGHIJKLMNOPQRSTUVWXYZÅÄÖ 0123456789

Rules

AW Conqueror Inline is used as header font for print and web. Use the font in larger point sizes and allow the words to use the space. Avoid long titles with this font, rather use it to introduce a section or highlight a specific message.

When we state something from the Manifesto, the AW Conqueror font is aligned centered and used in all 3 weights in the same point size in this order: AW Conqueror Carved, Inline and Slab.

For detailed examples, please visit part 4 of this brand book.

In addition to Univers, we use <u>AW Conqueror</u> in our communication, when we want to highlight a specific section or express something from our manifesto. This font face should be used very sparingly and only in white on colored background (4 primary colors)

HI Brand Book Color Palette



Black C 0 / M 10 / Y 50 / K 100 R 0 / G 0 / B 0 Pantone Black #000000



White C 0 / M 0 / Y 0 / K 0 R 255 / G 255 / B 255 Pantone White #FFFFFF

Color is used to evoke emotion, express personality and stimulate brand association. At the same time, it also unifies an identity.

Our basic primary colors are black and white: Professional, solid and confident. Especially in corporate usage together with the Hyper Island logotype black allows us to focus on our message without distraction. Yellow
R 255 / G 240 / B 70
#FFF046

Light Orange
R 255 / G 106 / B 72
#FF6A48

Extended Palette

When creating communication that needs an extra flavour or a larger color pallete you can use our extended palette.

R 68 / G 176 / B 32


R 0 / G 182 / B 255 #44A520

General Color Rules

Do not mix all the colors at the same time! Keep in mind that too much color is like too many people talking at once in a conversation. We believe simpler is better, so please avoid rainbow colors schemes on your layouts.

You can use colors also to emphasise specific text words or sentences, or as decoration to add some extra life and energy.

We also use 4 complementary colors to express energy and innovation.



These colors hightlight specific sections:

Teal

About Hyper Island

Orange

Programs + Executive

Pink

News + Events


Purple

Other

53




HI Brand Book











People

Portray the Great mix of people that Hyper Island is; from all over the world, men and women, students and professionals, ages ranges from young adults to old.

Energy & Passion

People laughing, debating, moving, working together, talking to each other, interacting.

We aim for photos that are not (or at least don't look) staged. Which means relaxed and energetic atmosphere, not candid or paparazzi.











Inspiration

Get close when you need to, keep a distance when it serves your photographic purpose. Zoom in on freckles or a tangy beard, catch everyone doing a silly dance or working on a floor covered in postits. Capture the moment!

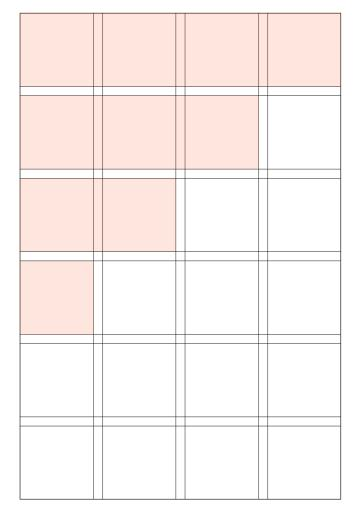
HI Brand Book		Grid	

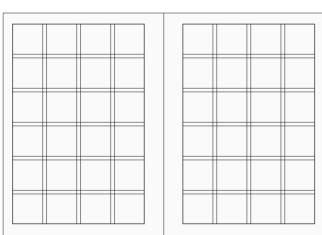
Our design idea is based on a square format inspired by the post-it note. The square shape is also used as a base for the grid we use when we design our material.

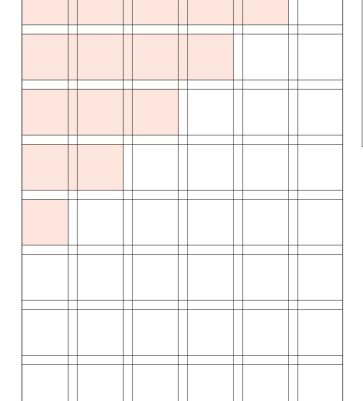
The grid system is there to help us achieve a consistent and organised look. The grid allows us great flexibility in the way we work, based on our different requirements. Use the grid creatively to develop the solutions that best meet your objectives. Please keep in mind that it is the square shape that helps keep our visual identity consistent.

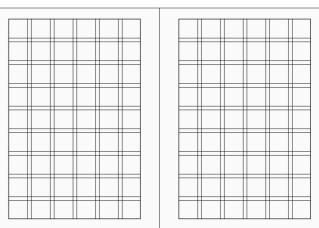
Each project is different and the grid will need to be adjusted accordingly. Details include margins, gutter widths, vertical grid, and baseline grid.

Depending on the complexity of the project we choose either a <u>4 column grid</u> or a <u>6 column grid</u> as a basis.











4 column grid 24 square fields 6 column grid 54 square fields







 	_	_	

Left spread page based on a 6 column grid.

The brochure is designed with a grid comprising 54 square fields. This grid calls for a high degree of flexibility on the part of the designer.

The Manifesto text is centered and set in negative color in the 3 different weights of the AW Conqueror font, Carved-Inline-Slab.

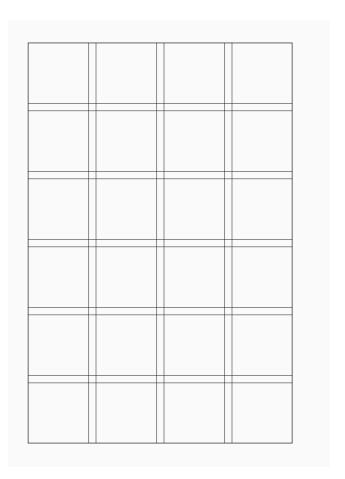
All other text is set in negative color in Univers 55 Roman. For the small subheading Univers 65 Bold is used. Negative texts should, as in our example, be short and set with relatively spacious leading.

Right spread page based on a 4 column grid.

The brochure is designed with a grid comprising 24 square fields. There are pictures of different sizes arranged so that there is a lively contrast between large and small formats.

Text is set in Univers 55 Roman. For the small subheading Univers 65 Bold is used. The image captures are set in color. The larger characters of the quote title form a striking contrast to the size of the letters in the text.





Hyper Island's Master Classes are for leaders who are looking to develop their personal skills in a range of areas within the interactive and digital media field and create more profitable workplaces.

Who should participate

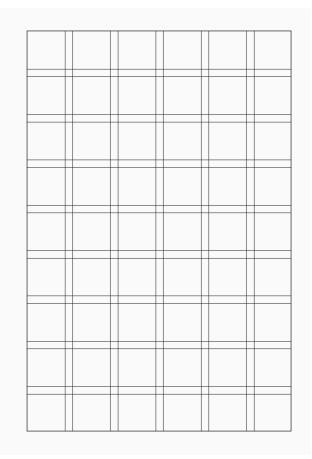
Hyper Island's Master Classes are for leaders who are looking to develop their personal skills in a range of areas within the interactive and digital media field and create more profitable workplaces.

Cost & Materials

The veger taken based for the course for includes based assumed to the cost. For income and costs.

The veger taken based classes are for the course for includes based assumed to the cost. For income and costs.

The veger taken based classes are placed on the cost of the course are includes based assumed to the cost. Participants are recommended to but out. Participants are recommended to the cost. Participants are recom



Left spread page based on a 4 column grid.

The brochure is designed with a grid comprising 24 square fields. There are texts of different sizes arranged so that there is a lively contrast between large and small formats.

The top of the page including the section title is on colored background.

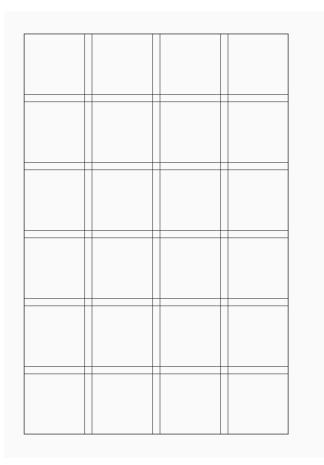
The page title text is set in AW Conqueror Inline in white on colored background. The indented lead-in copy is set in Univers 55 Roman in big contrast to the copy text on the page. For the small subheadings Univers 65 Bold is used. The right rail text is set in color.

Right spread page based on a 4 column grid.

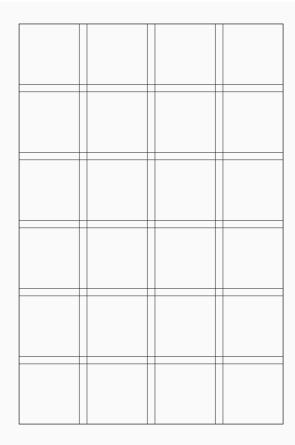
For great flexibility this page is designed with a grid comprising 54 square fields.

Text is set in Univers 55 Roman. For the small subheading Univers 65 Bold is used. The large characters of the lead-in copy form a striking contrast to the size of the letters in the text.








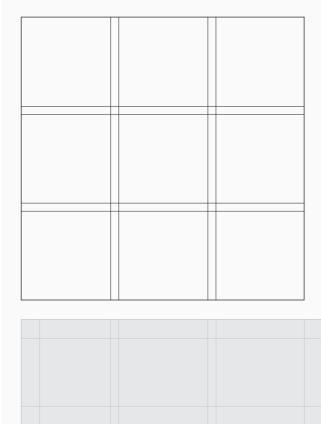


Left spread page based on a 4 column grid.

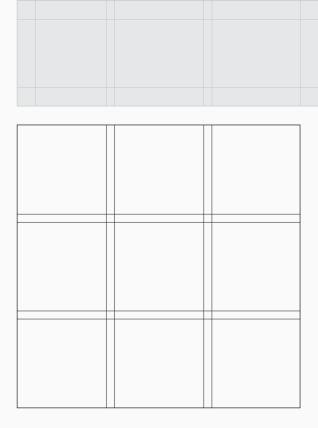
The brochure example is designed with a grid comprising 24 square fields. The image is set to extend over the edges on the left and bottom of the page, but follows the padding of the grid on the top and inside. This creates a so playful layered effect.

Text is set in Univers 55 Roman in big contrast to the copy text on the page.









Corporate Manifesto cover example based on a squared <u>3 column grid</u>.

The cover is designed so that the top part with the Manifesto slogan takes up a squared size. The alignement of the Manifesto text is centered and set in negative color in the 3 different weights of the AW Conqueror font, Carved-Inline-Slab.


The bottom part includes the Hyper Island logotype and is set in black to balance out the color of the top part. Additional info text is set in small point sizes in Univers 55 Roman. Corporate cover example based on a squared <u>3</u> column grid.

The cover is designed so that the full bleed image takes up a squared size. The top part of the cover is on a colored background to ensure a good contrast for the title and to create a layered effect together with the image.

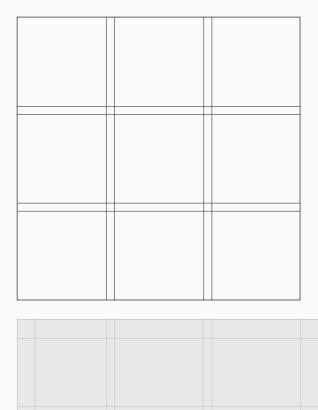
The cover title is set in AW Conqueror Inline. The small additional info text is set in Univers 55 Roman.

The Hyper Island logotype sits directly on the image in the bottom right corner. The image can be darkened slightly in this area if the contrast between image and logotype is not strong enough.









HI poster example based on a squared <u>3 column</u> grid.

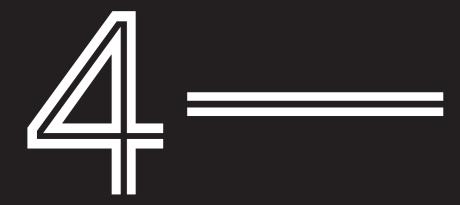
The poster is designed so that the full bleed image takes up a squared size. The bottom part of the cover is on a colored background to ensure a good contrast for logotype and text infos.

The poster message is set in Univers 55 Roman in large characters to form a striking contrast to the size of the letters in the text. Choose images which allow a good readability for the text.

HI cover example based on a squared <u>3 column</u> grid.

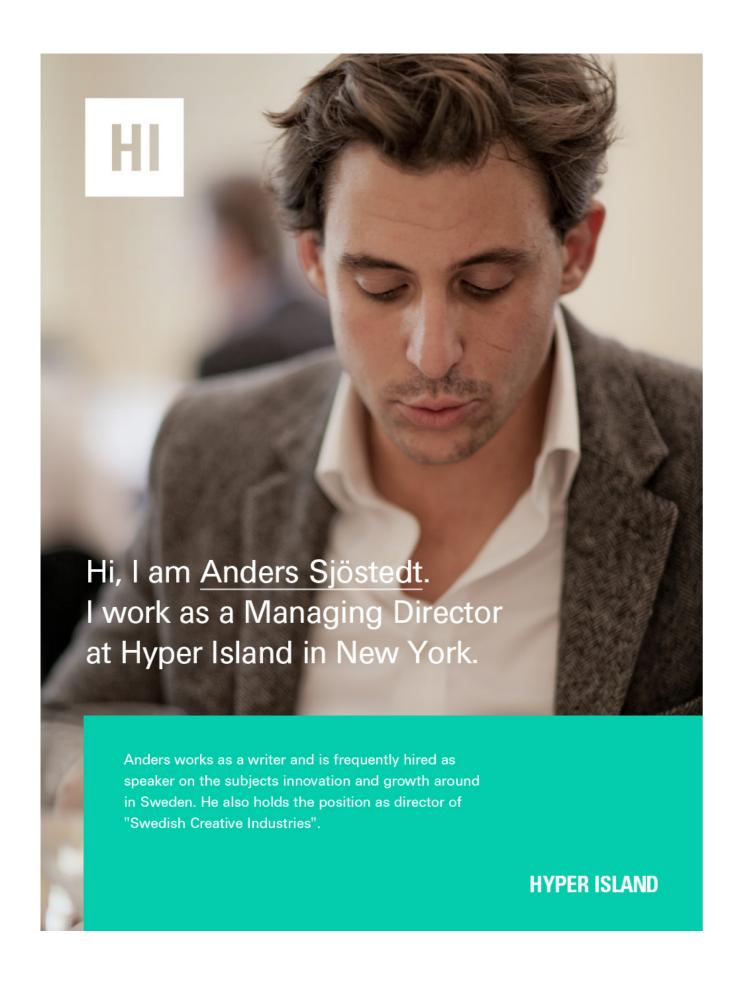
The cover title is set in AW Conqueror Inline. The message is set in Univers 55 Roman in black. Depending on the image the message font can be set in black or white.

HI Brand Book Part 4



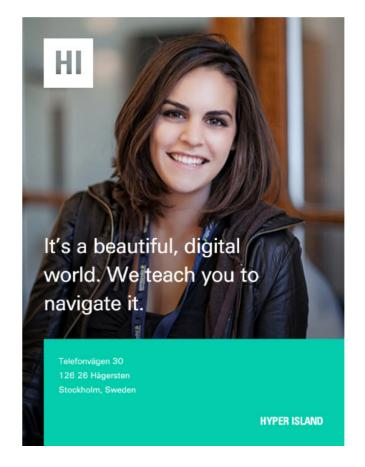
Hyper Island Brand Application

Examples of how our visual identity system can be used and applied









LEAD THE CHANGE

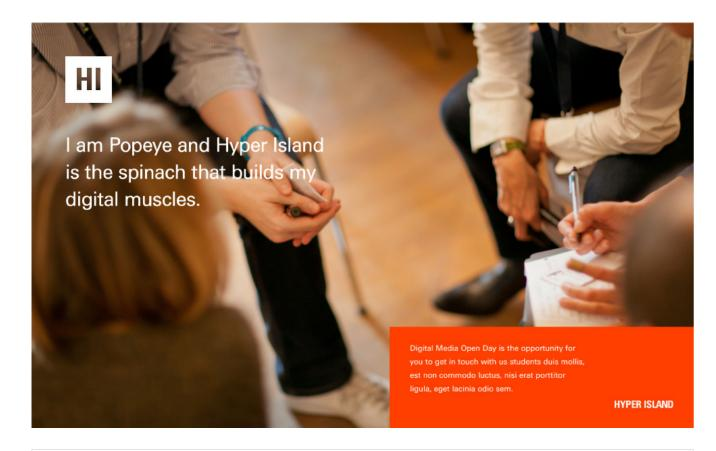
Stockholm | Karlskrona | New York | Manchester | London

hyperisland.com

HYPER ISLAND

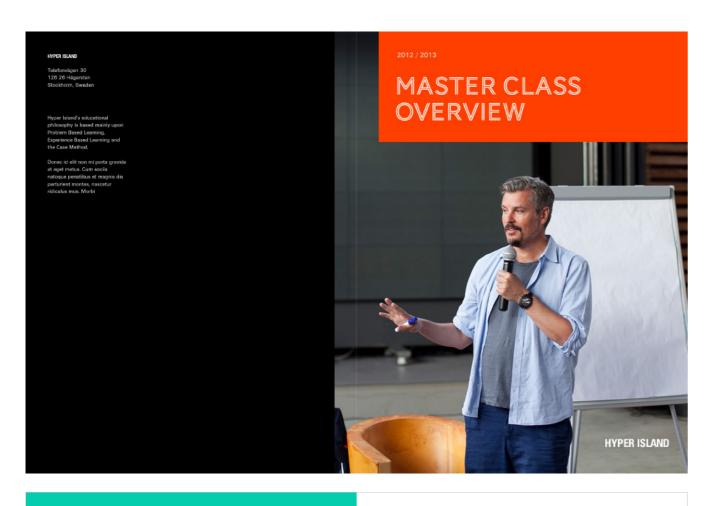












LEAD THE **CHANGE**



"There is something that Hyper Island puts in its water. God knows what it is, but its graduates tend to have a fantastic attitude and are able to hit the ground running"

2012 / 2013



breakfast, lunch, dinner and snacks. All materials used in the course are included in the personal skills in a range of cost. Participants are recommended to bring their own laptops.

Please visit masterclass. hyperisland.com for up to date information on locations and costs.

Who should participate

Classes are for leaders who areas within the interactive create more profitable workplaces.

The Hyper Island Master Class has a limited amount of participants. To register for a Hyper Island Master Class, fill www.hyperisland.se

Hyper Island's Master Classes are for leaders who are looking to develop their personal skills in a range of areas within the interactive and digital media field and create more profitable workplaces.

By the end of the course you will be able to:

- Use online tools to monitor brand related conversation
- Describe current trends in digital media
 Discuss business and revenue models within the digital
- market space Understand the impact social media has on organizations and brands
- Understand how and when different online channels
- can be used

 Describe a model for group development
- Apply a model of lifelong learning
 Assess the current work practices in relation to digital - Discuss some of the implications digital has on the
- advertising industry

 Propose strategies to address specific client needs

The Master Class will help you develop your leadership skills. Go from being digital to top digital. Create efficient

METHODOLOGY

Hyper Island's educational philosophy is based mainly upon Problem-Based-Learn- ing, Experience-Based-Learning and the Case Method.

Hyper Island

We have high ambitions to break down the traditional walls that separate education from their surroundings, society and the work place.

We design a learning experience that gives the participants the opportunity to work close to reality and coach them through their experiences. The learning method is central to our education where courses are themselves rich practical experiences for our participants, both regarding content and

constantly evolving and invites renowned guest speakers from the industry to offer the best, current learning experi-

contact Jaclyn Ciamillo: T: +1 631 942 8031

For more information about the Hyper Island Master Class,

Hyper Island Guest Speakers











2012 / 2013

HI Brand Book A4 Letterhead C5/6 Envelope

Date April 3rd, 2012



Hyper Island Telefonvägen 30 126 26 Hägersten +46 (0) 8 744 30 50 contact@hyperisland.com www.hyperisland.com

14, Avenue Claude Vellefaux 75010 Paris France

Location Stockholm, Sweden

Dear Partners,

Cum sociis natoque penatibus et magnis dis parturient montes, nascetur ridiculus mus. Etiam porta sem malesuada magna mollis euismod. Donec id elit non mi porta gravida at eget metus. Cras justo odio, dapibus ac facilisis in, egestas eget quam.

Praesent commodo cursus magna, vel scelerisque nisl consectetur et. Sed posuere consectetur est at lobortis. Donec sed odio dui. Donec id elit non mi porta gravida at eget metus. Donec ullamcorper nulla non metus auctor fringilla. Praesent commodo cursus magna, vel scelerisque nisl consectetur et.

Sed posuere consectetur est at lobortis. Etiam porta sem malesuada magna mollis euismod. Fusce dapibus, tellus ac cursus commodo, tortor mauris condimentum nibh, ut fermentum massa justo sit amet risus. Donec sed odio dui.

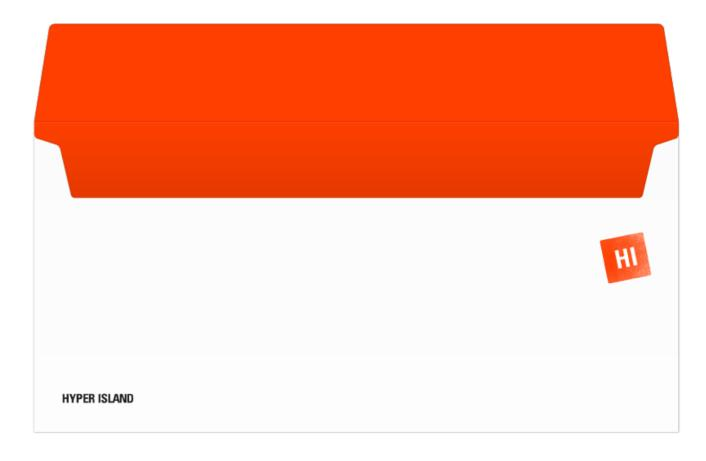
Sincerly,

Anders Sjöstedt.

Global Director, Executive Programs

HYPER ISLAND





HI Brand Book Business Cards Marketing Materials



lam Anders Sjöstedt

I work with Executive Programs

Contact me anders.sjöstedt@hyperisland.com
Call me + 1 917-644-4123

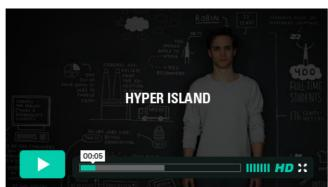
Tweet me @andersjostedt
URL www.hyperisland.com

HYPER ISLAND





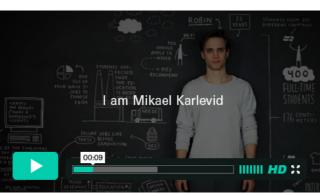












Student Project

Student Video






Product Video







SECTION TITLE Section subtitle WWW.hyporisland.com HYPER ISLAND
















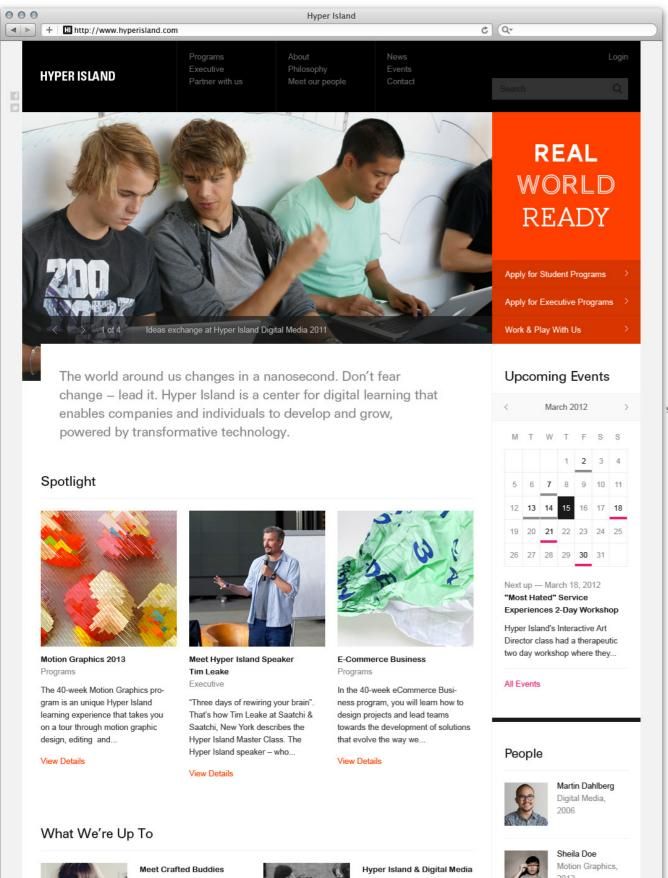


HI Brand Book Facebook, Vimeo Integration iPhone Twitter Application





Website Homepage Manifesto Touts HI Brand Book



LEARN FOR LIFE

REAL WORLD **READY**

LEAD THE **CHANGE**

SEIZE YOUR **POTENTIAL**

FOR LIFE

Three little words. one big idea. At Hyper Island learning isn't contained

Three little words, one big idea. At Hyper Island learning isn't contained in a classroom.

Our Manifesto

READY

WORLD

The digital world changes at the click of a mouse. Be ready for it.

The digital world changes at the click of a mouse. Be ready for it.

Our Manifesto

CHANGE

Curiosity is the seed of all innovation. Tomorrow's leaders

Curiosity is the seed of all innovation. Tomorrow's leaders will be those who embrace change.

Our Manifesto

YOUR POTENTIAL

Hyper Island empowers passionate participation by challenging people

> Hyper Island empowers passionate participation by challenging people.

Our Manifesto

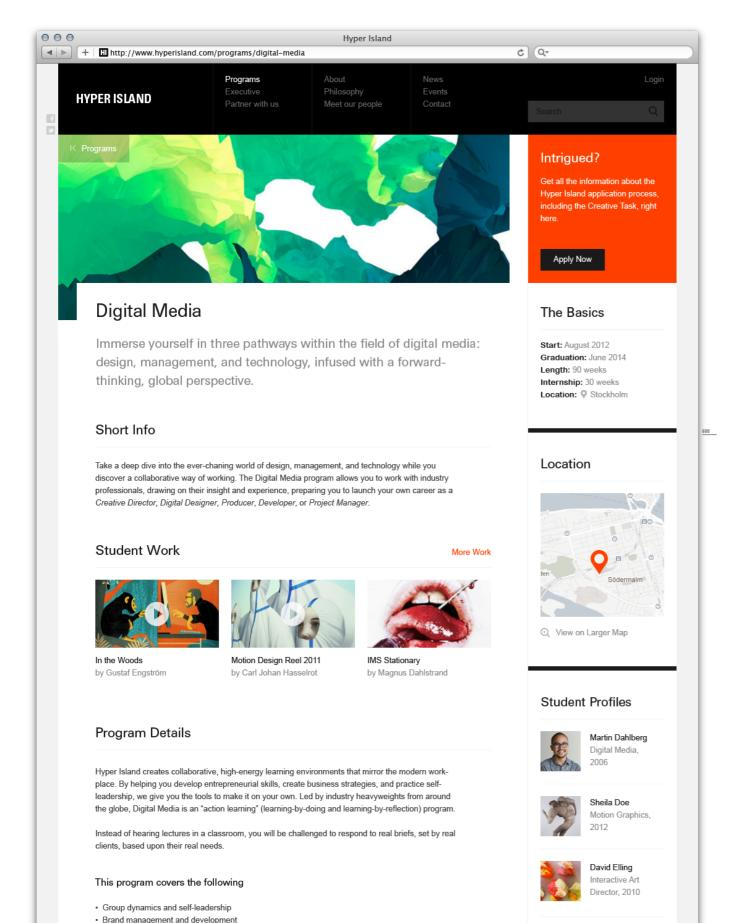




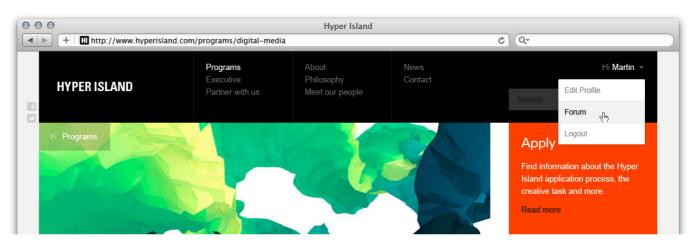
in Guldlådan 2012

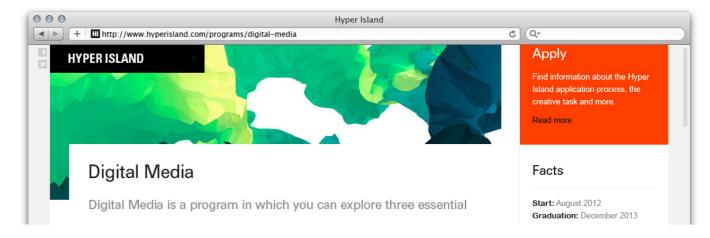
95

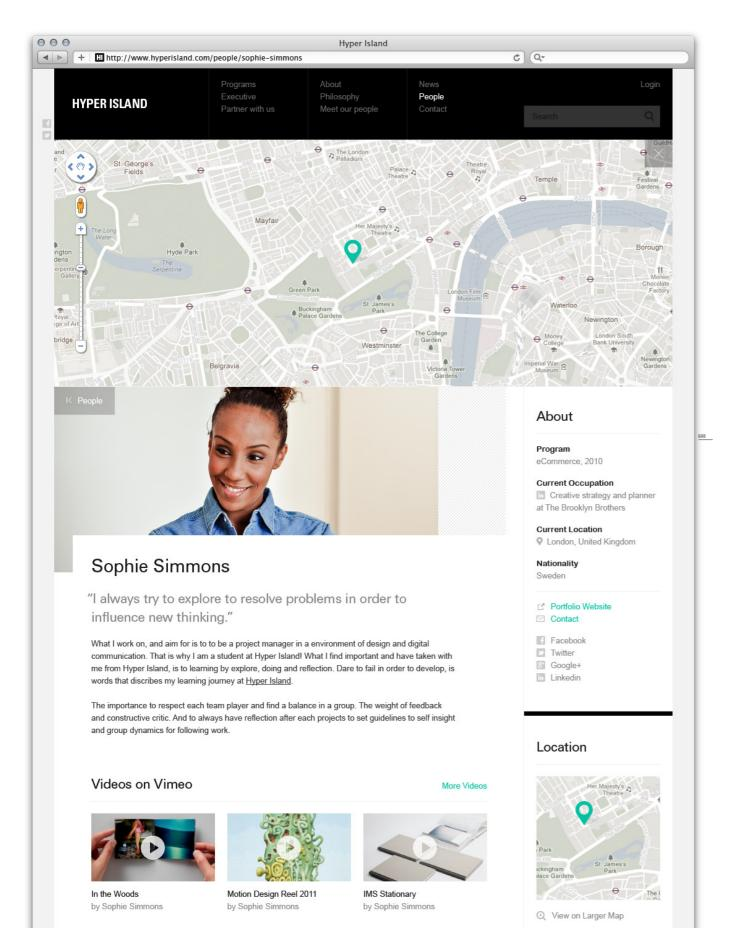
HI Brand Book Website Product Detail Page Header States

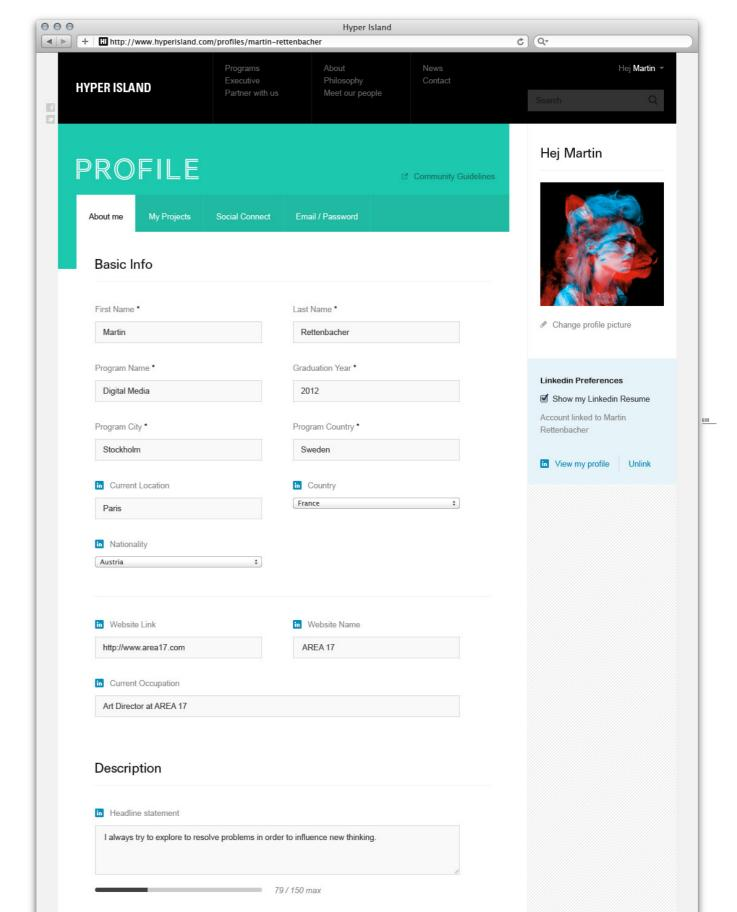




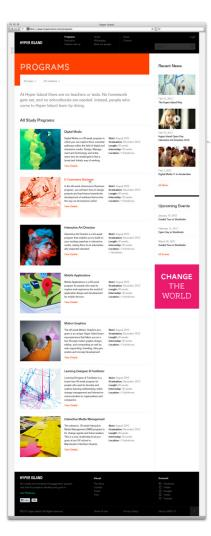


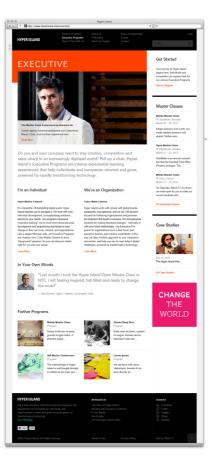




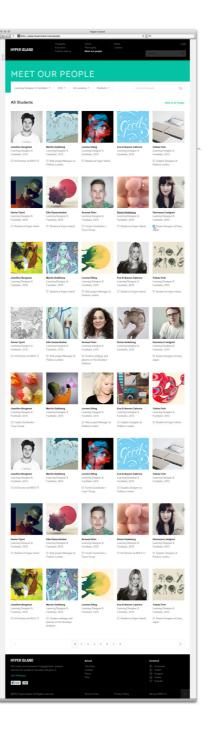


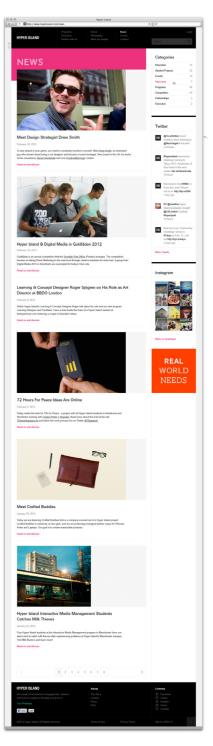
HI Brand Book

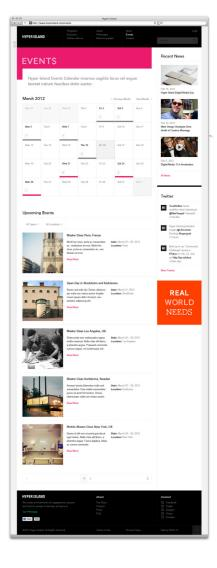












Hyper Island Brand Book 2012

Stockholm Karlskrona New York Manchester London Singapore